Titan - XPQ1B

Hazardous Location (C1D2) LED Flood Light/High Bay

Product Description

The Titan LED Luminaire is designed for installations where moisture, dirt, dust, corrosion and vibration may be present, or NEMA 3 and 4X areas where wind, water, snow or high ambient temperature can be expected. For use in locations made hazardous by the presence of flammable vapors, gases, or combustible dusts as defined by the NEC and IEC. Titan fixtures are available in 80W, 100W, and 150W packages. The Titan is ideal for retrofit of existing HPS/MH and offers higher efficacy for increased energy savings, lower maintenance costs and shorter pay backs.

Certifications

- UL Class I Division 2, Group A, B, C, D
- UL Class II Division 2, Group F, G
- UL844 Hazardous Location
- UL 1598 Wet Location
- UL1598A Marine
- UL 8750 LED Safety
- IP66 Rated
- CSA 22.2 No. 137-M1981
- IECEx Ex d IIB T6 Gb/ Ex tb IIIC T85°C Db
- Meets FCC Part 15, Subpart B, Class B standards for conducted and radiated emissions

Construction

- · Die-cast, copper-free aluminum housing
- · Stainless steel hardware
- 3/4" NPT threaded conduit/wire access ports
- Weight 80 & 100W: 33.1lbs (15kg); 150W: 36.4 lbs (16.5kg)
- RoHS Compliant

Optical System

- Tempered glass creates uniform light distribution and maximizes lumen output
- Diffused lens optional**
- Beam Angles: 25°, 60°, and 120° (NEMA Type 2, 4, and 6)
- CCT: 5000K, 3000K**, or 4000K**
- CRI: 70+

Electrical

- Input voltage of 100-240/277VAC or 347-480VAC**
- Input frequency of 50/60Hz
- Power Factor of ≥.90
- •THD <20%
- 10kA surge protector
- Reported L70 hours >50,000

Environmental

- Ambient Operating Temperature -40°F (-40°C) ~ 122°F (50°C)
 - C1D2 T4A at 122°F (50°C)
- C2D2 T4A at 122°F (50°C)
- Ambient Operating Humidity of 10%~90% RH

Finish

• RAL 7037 (Dusty Gray) polyester powder coat

Installation

- Prewired with 2' flying leads
- · Allows wiring without opening power supply cover
- · Adjustable trunnion bracket for ceiling, wall, etc.
- Integrated 3/4" NPT threaded hub for pendant mount
- For installations where power surge may be possible, NICOR recommends installing additional surge protection at the electrical distribution panel

Warranty

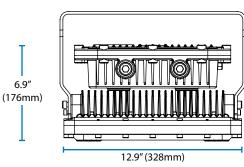
- 5-year limited system warranty standard
- Warranty does not cover product failure due to an overvoltage event (power surge)

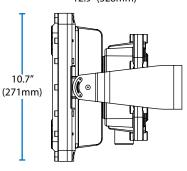
Project Catalog

Type

Date







-6.9" (176mm) -









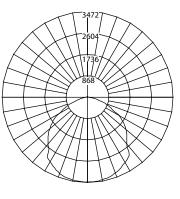


^{**}Consult factory for lead time

Photometric Data

XPQ1B 80W 5000K

Input Voltage (VAC)	120-277
System Level Power (W)	73.6
120V Current (A)	0.613
277V Current (A)	0.266
Delivered Lumens (Lm)	9240
System Efficacy (Lm/W)	125.5
Correlated Color Temp (K)	5023
Color Rendering Index (CRI)	70
Power Factor	>0.95
THD	<20%
Beam Angle	108.2°
Spacing Criteria	1.33



Intensity Summary (Candle Power)		
Angle	Mean CP	
0	3463	
5	3457	
15	3372	
25	3179	
35	2906	
45	2331	
55	1680	
65	989	
75	342	
85	28	
90	3	

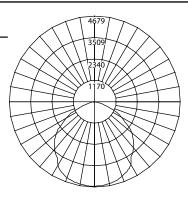
CCT Data Mult	tiplier
XPQ1B080U30GR	0.906
XPQ1B080U40GR	0.952

Cone of Light Tabulation		
Mounted height (Feet)	Footcandles Beam Center	Diameter (Feet)
8	54.1	22.1
10	34.6	27.6
12	24.1	33.2
14	17.7	38.7
16	13.5	44.2
18	10.7	49.7
20	8.7	55.3

ial Lumen Summ	ary
Lumens	% of Luminaire
2747	29.7%
4552	49.3%
7828	84.7%
9219	99.8%
21	0.2%
9240	100.0%
	2747 4552 7828 9219 21

XPQ1B 100W 5000K

Input Voltage (VAC)	120-277
System Level Power (W)	97.6
120V Current (A)	0.813
277V Current (A)	0.352
Delivered Lumens (Lm)	12170
System Efficacy (Lm/W)	124.7
Correlated Color Temp (K)	5037
Color Rendering Index (CRI)	70
Power Factor	>0.95
THD	<20%
Beam Angle	108.2°
Spacing Criteria	1.33



Intensity Summary (Candle Power)		
Angle	Mean CP	
0	4672	
5	4660	
15	4544	
25	4292	
35	3788	
45	3031	
55	2185	
65	1275	
75	438	
85	35	
90	2	

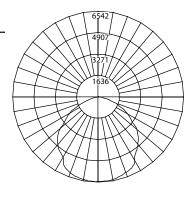
CCT Data Mult	iplier
XPQ1B100U30GR	0.906
XPQ1B100U40GR	0.952

Cone of Light Tabulation		
Mounted height Footcandles Diameter (Feet) Beam Center (Feet)		
8	73.0	22.1
10	46.7	27.6
12	32.4	33.2
14	23.8	38.7
16	18.3	44.2
18	14.4	49.7
20	11.7	55.3

Zonal Lumen Summary		
Lumens	% of Luminaire	
3702	30.4%	
6069	49.9%	
10349	85.0%	
12150	99.8%	
20	0.2%	
12170	100.0%	
	3702 6069 10349 12150 20	

XPQ1B 150W 5000K

Input Voltage (VAC)	120-277
System Level Power (W)	139.6
120V Current (A)	1.163
277V Current (A)	0.504
Delivered Lumens (Lm)	17261
System Efficacy (Lm/W)	123.6
Correlated Color Temp (K)	5041
Color Rendering Index (CRI)	70
Power Factor	>0.95
THD	<20%
Beam Angle	108.2°
Spacing Criteria	1.33



(Candle Power)		
Angle	Mean CP	
0	6507	
5	6498	
15	6347	
25	5994	
35	5311	
45	4328	
55	3116	
65	1844	
75	629	
85	46	
90	5	

CCT Data Mult	iplier
XPQ1B150U30GR	0.906
XPQ1B150U40GR	0.952

Cone of Light Tabulation						
Mounted height (Feet)	Footcandles Beam Center	Diameter (Feet)				
8	101.7	22.1				
10	65.1	27.6				
12	45.2	33.2				
14	33.2	38.7				
16	25.4	44.2				
18	20.1	49.7				
20	16.3	55.3				

Zonal Lumen Summary						
Zone	Lumens	% of Luminaire				
0-30	5173	30.0%				
0-40	8504	49.3%				
0-60	14662	84.9%				
0-90	17223	99.8%				
90-180	38	0.2%				
0-180	17261	100.0%				

Fixture tested per LM-79-08. Photometric data is of the performance of a representative fixture. Results may vary in the field.



Performance Data						
Model Number	Lumens	Watts	Lumens/Watt			
XPQ1B080U30GR	8874	73.6	120.6			
XPQ1B080U40GR	9055	73.6	123.0			
XPQ1B080U50GR	9240	73.6	125.5			
XPQ1B100U30GR	11688	97.6	119.8			
XPQ1B100U40GR	11927	97.6	122.2			
XPQ1B100U50GR	12170	97.6	124.7			
XPQ1B150U30GR	16577	139.6	118.7			
XPQ1B150U40GR	16916	139.6	121.2			
XPQ1B150U50GR	17261	139.6	123.6			

Ordering Information Example: XPQ1B080U50GRP25D						J50GRP25D			
Series	Version	Class/DIV	Wattage	Voltage	CCTs	Finish	Mounting	Beam Angle	Lens
XPQ	1	B (C1D2)	080 (80W)	U (100-240/277VAC)	50 (5000K)	GR (Gray)	(Trunnion)	(120°)	(Clear)
			100 (100W)	H (347-480VAC)*	30 (3000K)*		P (Trunnion & Pendant)	25 (25°)*	D (Diffused)*
			150 (150W)		40 (4000K)*			60 (60°)*	

^{*}Consult factory for lead time.

Specifications and dimensions subject to change without notice.

Accessories				Accessories sold separately		
DESCRIPTIONS			PART NUMBER	LINE DRAWING		
3' Heavy Duty DS Safety Cable			XP1DSCABLE-3			
Wire Guard			XPQ1WG			
Slip-Fitter on Gray Finish Pole Diameter: 1-1/2" to 2" XPQ1SLIPFIT DIMENSIONS Height Length Width		XPQ1SLIPFITGR				
6.1 in (155 mm)	6.5 in (165 mm)	5.5" (140 mm)				
Visor / Glare Shield		XPQ1VISOR				
XPQ1VISOR DIMENSIONS Height Length Width				\		
10 in (254 mm)	13.1 in (332.7 mm)	9.4 in (238.8 mm)				

This device complies with part 15 of the FCC Rules. Operation is subject to the following two conditions: (1) This device may not cause harmful interference, and (2) this device must accept any interference received, including interference that may cause undesired operation.

NOTE: This equipment has been tested and found to comply with the limits for a Class A digital device, pursuant to part 15 of the FCC Rules. These limits are designed to provide reasonable protection against harmful interference when the equipment is operated in a commercial environment. This equipment generates, uses, and can radiate radio frequency energy and, if not installed and used in accordance with the instruction manual, may cause harmful interference to radio communications. Operation of this equipment in a residential area is likely to cause harmful interference in which case the user will be required to correct the interference at his own expense.