

LED HIGH BAY MHB09







MESTER MHB09 is a budget-friendly product with a high return on investment. The compact and light-weight housing design provides excellent heat management while also supporting three installation methods - hanging, hook, and surface mount. The hanging method does not require additional adapters for installation, making it easy to operate. MHB09 is a versatile high bay suitable for a variety of areas including warehouses, gyms, covered outdoor areas, garden centers, and mezzanines.



60W/80W



100W/120W



155W

SPECIFICATION

Construction

- Casting thermally conducts LED heat to optimize performance and long life.
- With corrosion-resistant powder coating that provides protection and architectural appearance while adapting well to the environment.

Optics

- Light engines are available in standard 3000K, 4000K, 5000K(80 CRI) configurations.
- Scalable Lumen Packages from 6,300 to 17,100 Lumens.
- Anti-UV prismatic translucent len is designed to shape the light uniformity and controls the glare light.

Electrical

- Universal 120V or 230V/240VAC input voltage.
- PF >90%, THD <20%.
- Operating Temperature Range: -40°C to 40°C (-40°F + 104°F).

Mounting

- Hook Mount.
- Conduit Pendant Mount.
- U-Bracket Mount.

Warranty

• Three-year warranty.

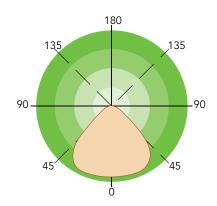
Certifications

• UL cUL wet location listed.

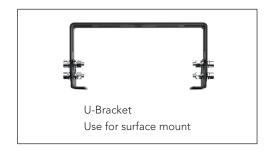
Note

 Actual performance may differ as a result of end-user environment and application. All values are design or typical values, measured under laboratory conditions at 25°C(±5°C) specifications subject to change without notice.

PHOTOMETRICS



ACCESSORIES (Optional)

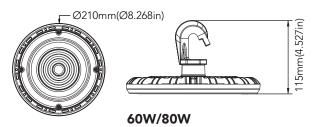


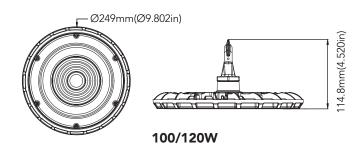
PERFORMANCE DATA

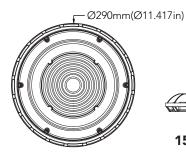
SYSTEM WATTS	PHOTOMETRY	3000K (80CRI)		4000K (80CRI)		5000K (80CRI)	
	FHOTOMETRY	LUMENS	LPW	LUMENS	LPW	LUMENS	LPW
60W	High Bay	6300lm	105 lm/W	6400lm	107 lm/W	6400lm	107 lm/W
80W	High Bay	8400lm	105 lm/W	8500lm	106 lm/W	8500lm	106 lm/W
100W	High Bay	10500lm	105 lm/W	11000lm	110 lm/W	11000lm	110 lm/W
120W	High Bay	12600lm	105 lm/W	13000lm	108 lm/W	13000lm	108 lm/W
155W	High Bay	16300lm	105 lm/W	17400lm	112 lm/W	17400lm	112 lm/W

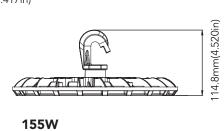
DIMENSION

unit: mm/inch









ORDERING GUIDE Example: MHB09100W12V50KBMLYY											
Fixture Type	Wattage	Voltage	сст	Finish	Lens	Mounting (Option)	Internal Code				
MHB09 High Bay Series	60W 80W 100W 120W 155W	12V 120V 23V 230V/240V	30K 3000K 40K 4000K 50K 5000K	B Black D Dark Bronze W White	ML Medium lens	Blank With Hook Mount TR Trunnion Mount	Blank Alphanumeric				

MOUNTING







Conduit Pendant Mount



U-Bracket Mount